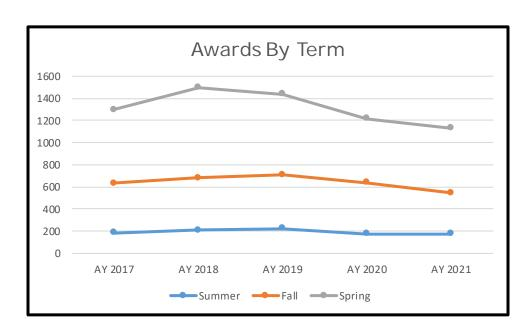
Awards By Term

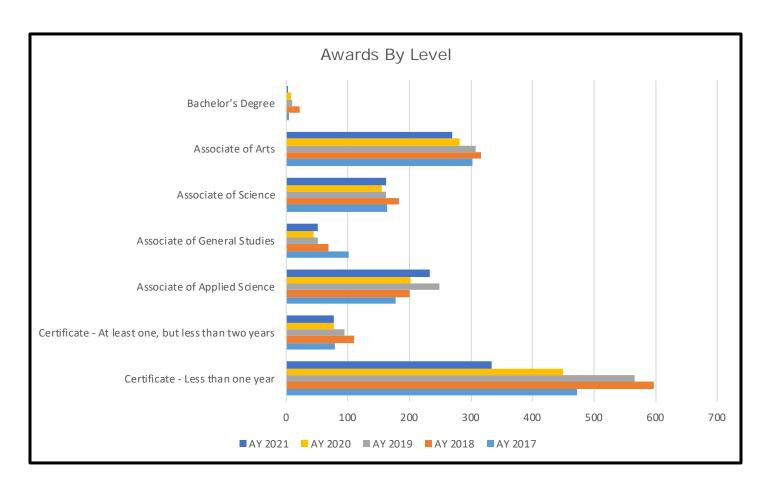
	AY 2017	AY 2018	AY 2019	AY 2020	AY 2021
Summer	187	209	222	174	174
Fall	448	473	488	463	373
Spring	664	814	729	581	583
Total Awards	1299	1496	1439	1218	1130



Created by the Office of Institutional Research & Planning Community College of Denver February 15, 2022

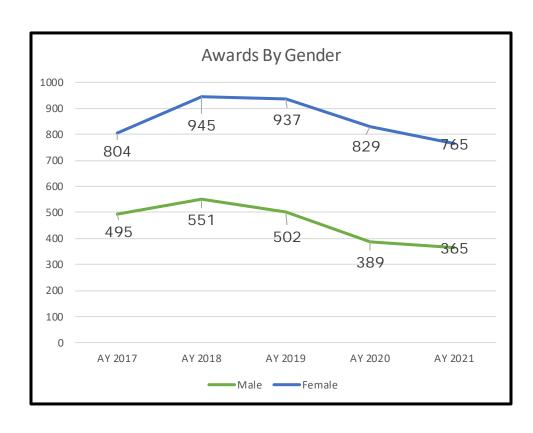
Awards By Level

	AY 2017	AY 2018	AY 2019	AY 2020	AY 2021
Certificate - Less than one year	472	597	566	450	334
Certificate - At least one, but less than two years	79	110	94	78	77
Associate of Applied Science	178	200	248	202	233
Associate of General Studies	101	69	52	44	52
Associate of Science	163	183	162	155	162
Associate of Arts	302	316	307	281	270
Bachelor's Degree	4	21	10	8	2
Total Awards	1,299	1,496	1,439	1,218	1,130



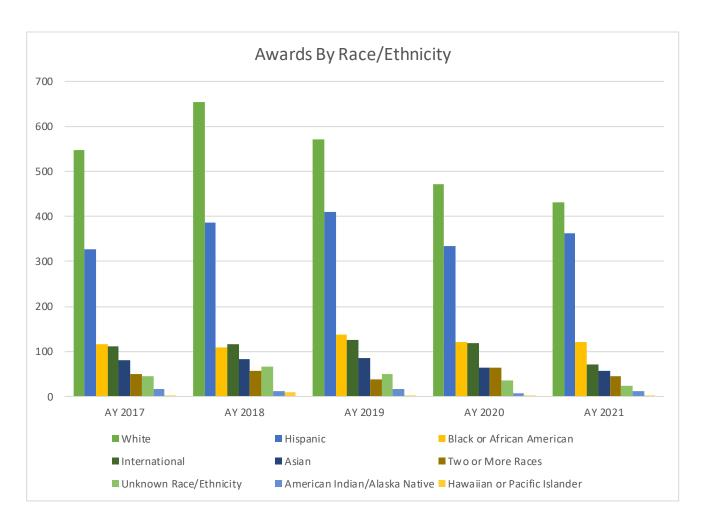
Awards By Gender

Awards By Gender	AY 2017	AY 2018	AY 2019	AY 2020	AY 2021
Male	495	551	502	389	365
Female	804	945	937	829	765
Unreported	0	0	0	0	0
Total Awards	1299	1496	1439	1218	1130



Awards By Race/Ethnicity

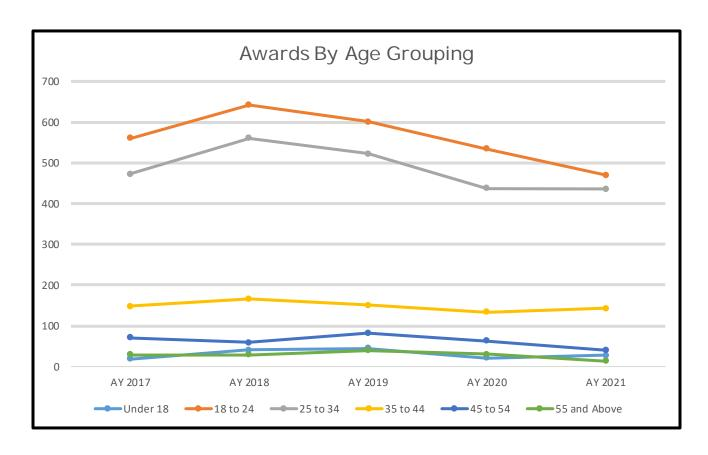
	AY 2017	AY 2018	AY 2019	AY 2020	AY 2021
International	112	117	125	118	71
Hispanic	327	386	410	334	363
Asian	81	84	85	65	56
Hawaiian or Pacific Islander	3	9	3	2	3
Black or African American	117	110	138	120	122
American Indian/Alaska Native	16	11	17	8	12
White	548	655	572	471	432
Two or More Races	51	57	38	64	46
Unknown Race/Ethnicity	44	67	51	36	25
Total Awards	1299	1496	1439	1218	1130



Awards By Age

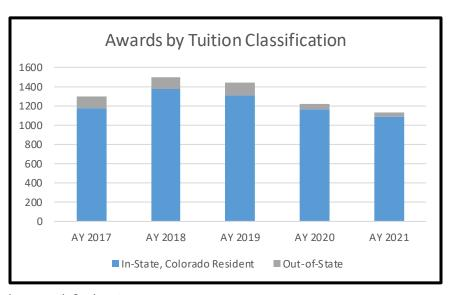
	AY 2017	AY 2018	AY 2019	AY 2020	AY 2021
Under 18	18	40	44	21	27
18 to 24	560	642	601	534	470
25 to 34	473	560	522	437	436
35 to 44	148	166	151	133	143
45 to 54	71	59	82	63	40
55 and Above	29	29	39	30	13
Total Awards By Age Grouping	1299	1496	1439	1218	1130*

* 1 unknown



Awards By Tuition Classification

	AY 2017	AY 2018	AY 2019	AY 2020	AY 2021
In-State, Colorado Resident	1174	1380	1312	1163	1083
Out-of-State	125	116	127	55	47
Total Awards	1299	1496	1439	1218	1130



Created by the Office of Institutional Research & Planning Community College of Denver February 15, 2022