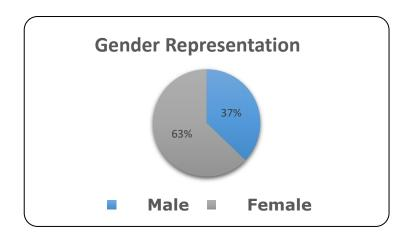
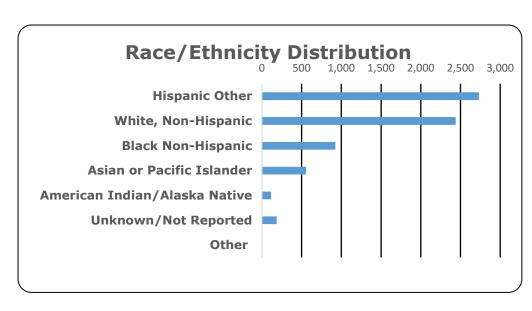
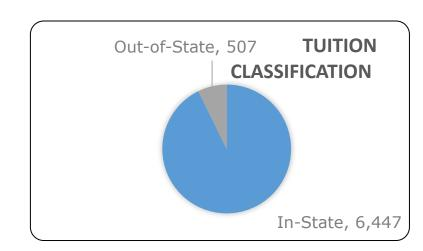
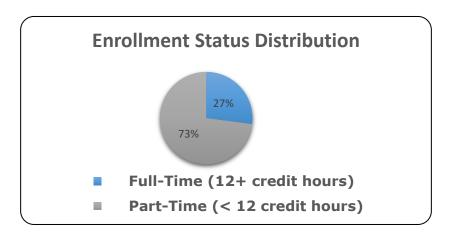
Community College of Denver Fall 2021 Census Enrollment Data - As of September 16, 2021

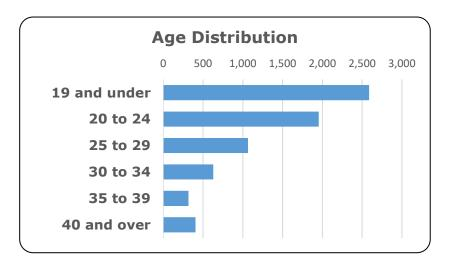


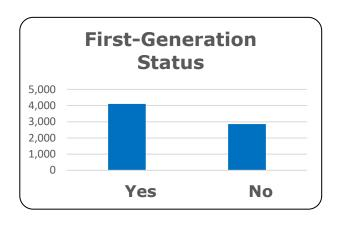




| Туре | Count | Percentage |
|-------------------------------|-------|------------|
| Unduplicated Headcount | 6,954 | 100% |
| Enrollment Status | | |
| Full-Time (12+ credit hours) | 1,884 | 27.1% |
| Part-Time (< 12 credit hours) | 5,070 | 72.9% |
| Gender | | |
| Male | 2,585 | 37.2% |
| Female | 4,366 | 62.8% |
| Unknown/Neither | 3 | 0.0% |
| Age | | |
| 19 and under | 2,587 | 37.2% |
| 20 to 24 | 1,953 | 28.1% |
| 25 to 29 | 1,064 | 15.3% |
| 30 to 34 | 629 | 9.0% |
| 35 to 39 | 317 | 4.6% |
| 40 and over | 404 | 5.8% |
| Average Age is 24 years | | |
| Race/Ethnicity | | |
| Hispanic Other | 2,731 | 39.3% |
| White, Non-Hispanic | 2,439 | 35.1% |
| Black Non-Hispanic | 925 | 13.3% |
| Asian or Pacific Islander | 556 | 8.0% |
| American Indian/Alaska Native | 114 | 1.6% |
| Unknown/Not Reported | 185 | 2.7% |
| Other | 4 | 0.1% |
| First Generation Status | | |
| Yes | 4,098 | 58.9% |
| No | 2,856 | 41.1% |
| Tuition Classification | | |
| In-State | 6,447 | 92.7% |
| Out-of-State | 507 | 7.3% |
| | | 0.0% |







Data Source: Cognos Enrollment Reports

Office of Institutional Research Planning

Last Updated: 7/14/2021