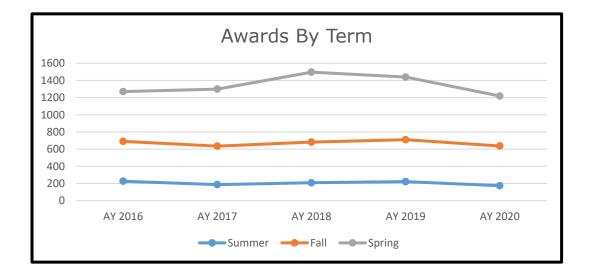
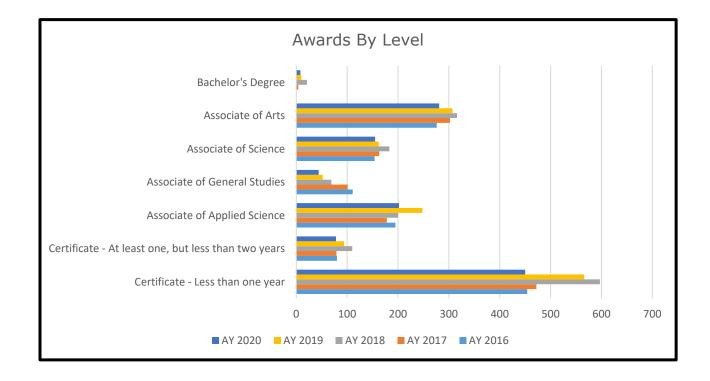
Awards By Term

	AY 2016	AY 2017	AY 2018	AY 2019	AY 2020
Summer	227	187	209	222	174
Fall	464	448	473	488	463
Spring	579	664	814	729	581
Total Awards	1270	1299	1496	1439	1218



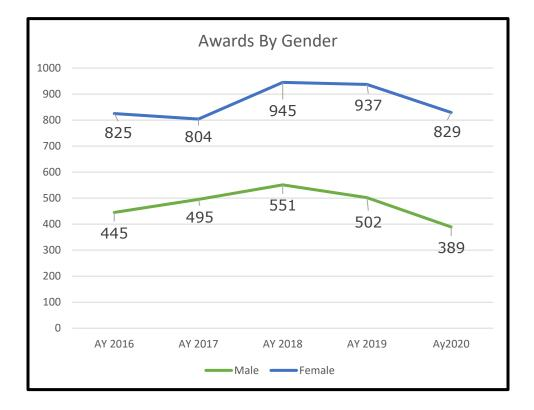
Awards By Level

	AY 2016	AY 2017	AY 2018	AY 2019	AY 2020
Certificate - Less than one year	454	472	597	566	450
Certificate - At least one, but less than two years	80	79	110	94	78
Associate of Applied Science	195	178	200	248	202
Associate of General Studies	111	101	69	52	44
Associate of Science	154	163	183	162	155
Associate of Arts	276	302	316	307	281
Bachelor's Degree	0	4	21	10	8
Total Awards	1,270	1,299	1,496	1,439	1,218



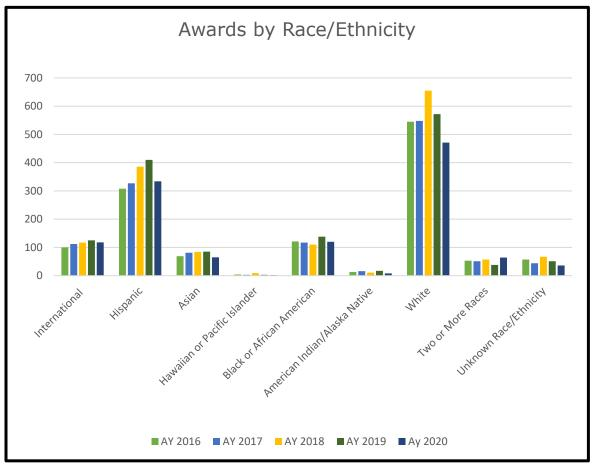
Awards By Gender	AY 2016	AY 2017	AY 2018	AY 2019	Ay2020
Male	445	495	551	502	389
Female	825	804	945	937	829
Unreported	0	0	0	0	0
Total Awards	1270	1299	1496	1439	1218

Awards By Gender



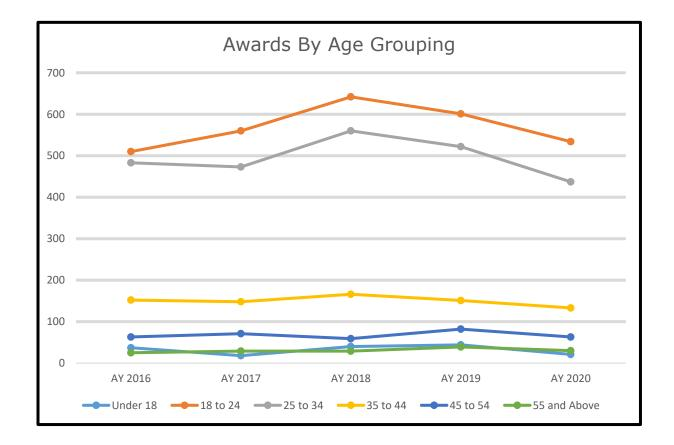
Awards By Race/Ethnicity

	AY 2016	AY 2017	AY 2018	AY 2019	Ay 2020
International	100	112	117	125	118
Hispanic	308	327	386	410	334
Asian	69	81	84	85	65
Hawaiian or Pacific Islander	4	3	9	3	2
Black or African American	121	117	110	138	120
American Indian/Alaska Native	13	16	11	17	8
White	545	548	655	572	471
Two or More Races	53	51	57	38	64
Unknown Race/Ethnicity	57	44	67	51	36
Total Awards	1270	1299	1496	1439	1218



	AY 2016	AY 2017	AY 2018	AY 2019	AY 2020
Under 18	37	18	40	44	21
18 to 24	510	560	642	601	534
25 to 34	483	473	560	522	437
35 to 44	152	148	166	151	133
45 to 54	63	71	59	82	63
55 and Above	25	29	29	39	30
Total Awards By Age Grouping	1270	1299	1496	1439	1218

Awards By Age



Awards By Tuition Classification

	AY 2016	AY 2017	AY 2018	AY 2019	AY 2020
In-State, Colorado Resident	1148	1174	1380	1312	1163
Out-of-State	122	125	116	127	55
Total Awards	1270	1299	1496	1439	1218

