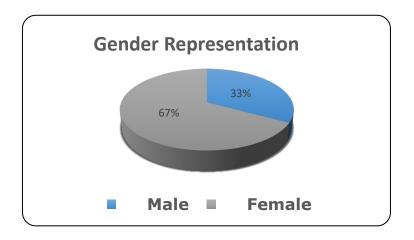
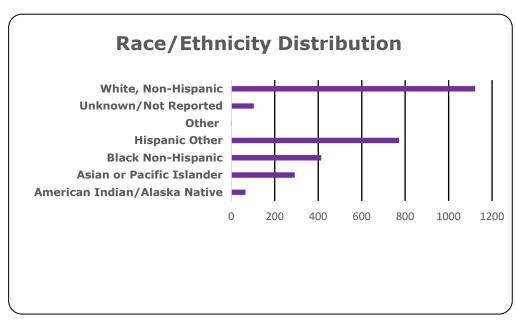
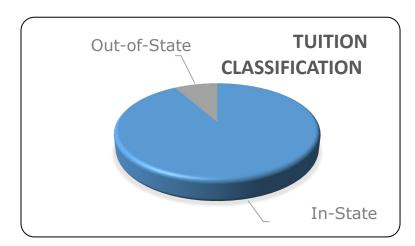
## Summer 2020 End-of-Term Enrollment Data Data is collected from Colorado Community College System - Cognos Reporting







Туре	Count	Percentag
Unduplicated Headcount	2,770	100%
Enrollment Status		
Full-Time (12+ credit hours)	152	5.5%
Part-Time (< 12 credit hours)	2,615	94.4%
Gender		
Male	911	32.9%
Female	1,857	67.0%
Unknown/Neither	1	0.0%
Age		
19 and under	371	13.4%
20 to 24	1,020	36.8%
25 to 29	659	23.8%
30 to 34	348	12.6%
35 to 39	177	6.4%
40 and over	194	7.0%
Average Age is 26.4 years		
Race/Ethnicity		
American Indian/Alaska Native	65	2.3%
Asian or Pacific Islander	292	10.5%
Black Non-Hispanic	414	14.9%
Hispanic Other	772	27.9%
Other	2	0.1%
Unknown/Not Reported	103	3.7%
White, Non-Hispanic	1,122	40.5%
First Generation Status		0
Yes	1,563	56.4%
No	1,207	43.6%
Tuition Classification		
In-State	2,541	91.7%
Out-of-State	229	8.3%

