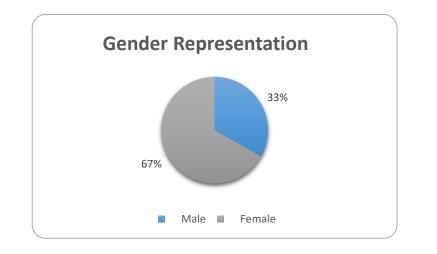
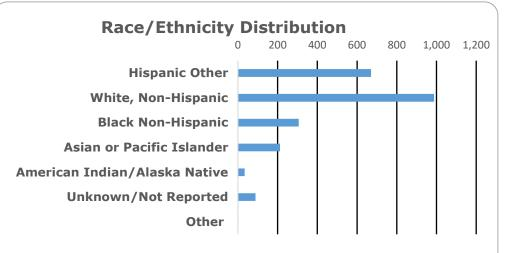
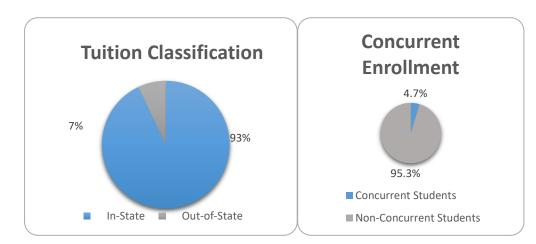
## Community College of Denver Summer 2021 End of Term Enrollment Data - As of October 10, 2021







	Count	Percentage
Unduplicated Headcount	2301	
Enrollment Status		
Full-Time (12+ credit hours)	134	5.8%
Part-Time (< 12 credit hours)	2,167	94.2%
Gender		
Male	763	33.2%
Female	1,537	66.8%
Unknown/Neither	1	0.0%
Age		
19 and under	274	11.9%
20 to 24	802	34.9%
25 to 29	547	23.8%
30 to 34	353	15.3%
35 to 39	151	6.6%
40 and over	174	7.6%
Average Age is 27.5 years	2,301	
Race/Ethnicity		
Hispanic Other	670	29.1%
White, Non-Hispanic	988	42.9%
Black Non-Hispanic	306	13.3%
Asian or Pacific Islander	212	9.2%
American Indian/Alaska Native	34	1.5%
Unknown/Not Reported	89	3.9%
Other	2	0.1%
irst Generation Status		
Yes	1,267	55.1%
No	1,034	44.9%
uition Classification		
In-State	2,139	93.0%
Out-of-State	162	7.0%
Concurrent Enrollment		
Concurrent Students	108	4.7%
Non-Concurrent Students	2,193	95.3%

Office of Institutional Research Planning

